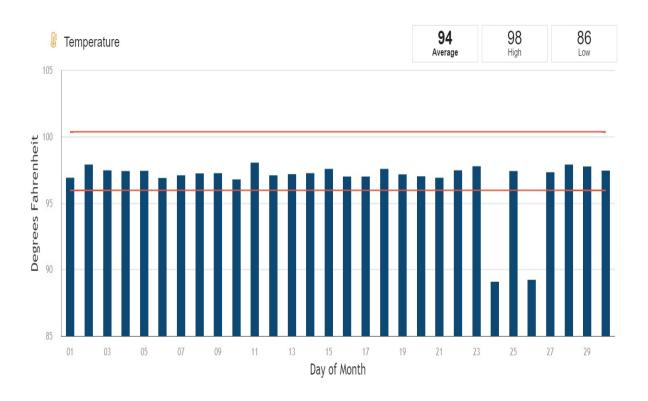


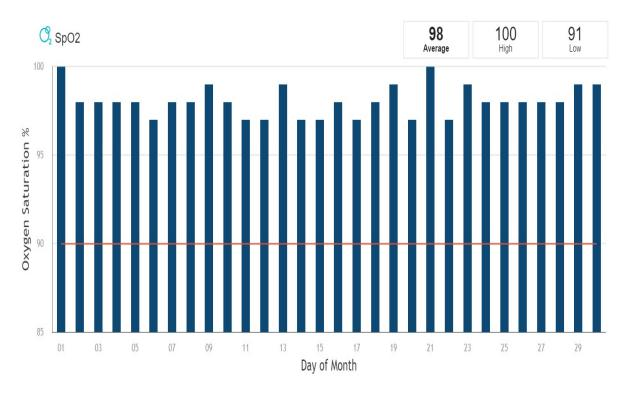
11/01/20 - 11/30/20

Name:

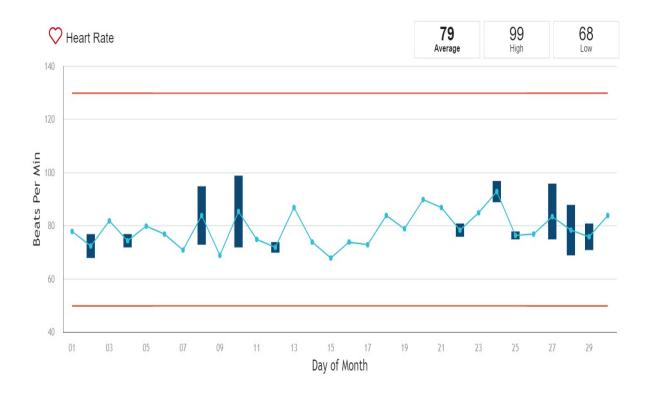
DOB:

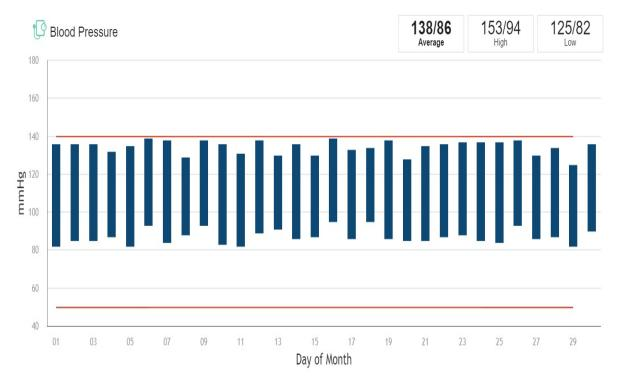
Patient Vitals Report

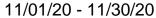






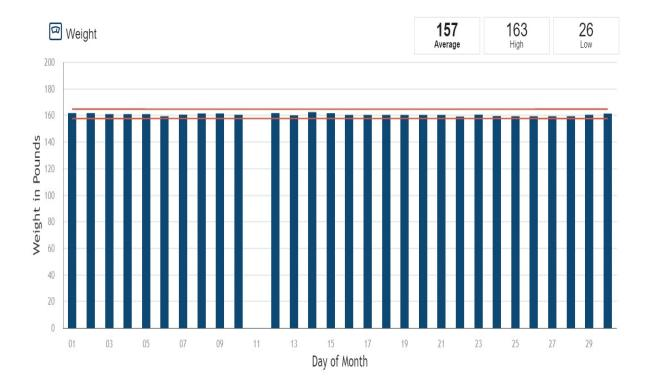


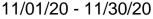






Name: DOB:







Name: DOB:

Date	Temp (°F)	O2 (%)	HR (bpm)	Systolic (mmHg)	Diastolic (mmHg)	Weight (lbs)
11-01-2020	96.9	100	78	136	82	162.1
11-02-2020	97.9	98	68	136	85	162.1
11-03-2020	97.5	98	82	136	85	161.3
11-04-2020	97.4	98	72	132	87	161.3
11-05-2020	97.5	98	80	135	82	161.3
11-06-2020	96.9	97	77	139	93	159.7
11-07-2020	97.1	98	71	138	84	160.9
11-08-2020	97.3	98	73	129	88	161.8
11-09-2020	97.3	99	69	138	93	161.8
11-10-2020	96.8	98	72	136	83	160.8
11-11-2020	98.1	97	75	131	82	
11-12-2020	97.1	97	74	138	89	162.1
11-13-2020	97.2	99	87	130	91	160.4
11-14-2020	97.3	97	74	136	86	162.8
11-15-2020	97.6	97	68	130	87	162
11-16-2020	97	98	74	139	95	160.7
11-17-2020	97	97	73	133	86	160.7
11-18-2020	97.6	98	84	134	95	160.7
11-19-2020	97.2	99	79	138	86	160.7
11-20-2020	97.1	97	90	128	85	160.7
11-21-2020	96.9	100	87	135	85	160.7
11-22-2020	97.5	97	76	136	87	159.5
11-23-2020	97.8	99	85	137	88	160.9
11-24-2020	89.1	98	97	137	85	159.8
11-25-2020	97.4	98	75	137	84	159.7
11-26-2020	89.3	98	77	138	93	159.7
11-27-2020	97.4	98	76	130	86	159.7
11-28-2020	97.9	98	69	134	87	159.7
11-29-2020	97.8	99	71	125	82	160.8
11-30-2020	97.5	99	84	136	90	161.7